

Biology Today and Tomorrow Dysiology Without Physiology



Starr · Evers · Starr



Fit your coursework into your hectic life.

Make the most of your time by learning your way. Access the resources you need to succeed wherever, whenever.



Study with digital flashcards, listen to audio textbooks and take quizzes.



Review your current course grade and compare your progress with your peers.



Get the free Cengage Mobile App and learn wherever you are.

Break Limitations. Create your own potential, and be unstoppable with *MindTap*.

MindTap. Powered by You.

cengage.com/mindtap

Copyright 2021 Cengage Learning. All Rights Reserved. May not be copied, scanned, or duplicated, in whole or in part. WCN 02-200-203 Copyright 2021 Cengage Learning. All Rights Reserved. May not be copied, scanned, or duplicated, in whole or in part. Due to electronic rights, some third party content may be suppressed from the eBook and or eChapter(s). Editorial review has deemed that any suppressed content does not materially affect the overall learning experience. Cengage Learning reserves the right to remove additional content at any time if subsequent rights restrictions require i

Chapter	Digging Into Data Features in the Sixth Edition	Page
1	Peacock Butterfly Predator Defenses	18
2	Effects of Dietary Fats on Lipoprotein Levels	46
3	Organelles and Cystic Fibrosis	66
4	One Tough Bug	84
5	Fossil Fuel Emissions	103
6	Dietary Fat Overload Reprograms Mitochondria	119
7	DNA or Protein?	126
8	RIPs as Cancer Drugs	150
9	HeLa Cells Are a Genetic Mess	168
	BPA and Abnormal Meiosis	175
10	The Cystic Fibrosis Allele and Typhoid Fever	187
11	Enhanced Spatial Learning Ability in Mice Engineered to Carry an Autism Mutation	213
12	Discovery of Iridium in the K–Pg Boundary	226
13	Resistance to Rodenticides in Wild Rat Populations	246
14	How Plasmodium Summons Mosquitoes	284
15	Removing Fungus-Infected Stumps to Save Trees	310
16	Sustainable Use of Horseshoe Crabs	329
17	Monitoring Iguana Populations	355
18	Changes in Atmospheric Carbon Dioxide	388
19	Plastic Pollution in the Pacific	408





Cecie Starr · Christine A. Evers · Lisa Starr



6e

Australia • Brazil • Mexico • Singapore • United Kingdom • United States

Copyright 2021 Cengage Learning. All Rights Reserved. May not be copied, scanned, or duplicated, in whole or in part. WCN 02-200-203 Copyright 2021 Cengage Learning. All Rights Reserved. May not be copied, scanned, or duplicated, in whole or in part. Due to electronic rights, some third party content may be suppressed from the eBook and/or eChapter(s). Editorial review has deemed that any suppressed content does not materially affect the overall learning experience. Cengage Learning reserves the right to remove additional content at any time if subsequent rights restrictions require it. This is an electronic version of the print textbook. Due to electronic rights restrictions, some third party content may be suppressed. Editorial review has deemed that any suppressed content does not materially affect the overall learning experience. The publisher reserves the right to remove content from this title at any time if subsequent rights restrictions require it. For valuable information on pricing, previous editions, changes to current editions, and alternate formats, please visit <u>www.cengage.com/highered</u> to search by ISBN#, author, title, or keyword for materials in your areas of interest.

Important Notice: Media content referenced within the product description or the product text may not be available in the eBook version.

Copyright 2021 Cengage Learning. All Rights Reserved. May not be copied, scanned, or duplicated, in whole or in part. WCN 02-200-203



Biology Today & Tomorrow Without Physiology, Sixth Edition

Cecie Starr, Christine A. Evers, Lisa Starr

Product Director: Thais Alencar

Product Manager: Katherine Caudill-Rios

Product Assistant: Haley Hulett

Marketing Director: Janet del Mundo

Content Manager: Brendan Killion

Learning Designer: Kristen Meere

In-House Subject Matter Expert, Biology: Kate Scheibel

Project Manager: Lori Hazard, MPS Limited

Manufacturing Planner: Karen Hunt

Intellectual Property Project Manager: Kelli Besse

Intellectual Property Analyst: Christine Myaskovsky

Photo Researcher: Ragav Seshadri, Lumina Datamatics Ltd.

Text Researcher: Dhanalakshmi Ramani, Lumina Datamatics Ltd.

Copy Editor: Heather McElwain, Turtle Bay Creative

Illustrators: Lisa Starr; Libby Wagner, MPS Limited

Compositor: MPS Limited

Art Director: Chris Doughman

Text Designer: Liz Harasymczuk

Cover Designer: Irene Morris

Cover Image: © Sk yunus Ali

© 2021, 2016 Cengage Learning, Inc.

Unless otherwise noted, all content is © Cengage.

ALL RIGHTS RESERVED. No part of this work covered by the copyright herein may be reproduced or distributed in any form or by any means, except as permitted by U.S. copyright law, without the prior written permission of the copyright owner.

For product information and technology assistance, contact us at Cengage Customer & Sales Support, 1-800-354-9706 or support.cengage.com.

For permission to use material from this text or product, submit all requests online at **www.cengage.com/permissions.**

Library of Congress Control Number: 2019936035

Student Edition: ISBN: 978-0-357-12755-1

Loose-leaf Edition: ISBN: 978-0-357-12776-6

Cengage

200 Pier 4 Boulevard Boston, MA 02210 USA

Cengage is a leading provider of customized learning solutions with employees residing in nearly 40 different countries and sales in more than 125 countries around the world. Find your local representative at **www.cengage.com**.

Cengage products are represented in Canada by Nelson Education, Ltd.

To learn more about Cengage platforms and services, register or access your online learning solution, or purchase materials for your course, visit **www.cengage.com**.

Printed in the United States of America Print Number: 01 Print Year: 2019

Copyright 2021 Cengage Learning. All Rights Reserved. May not be copied, scanned, or duplicated, in whole or in part. WCN 02-200-203

BRIEF CONTENTS

1 Invitation to Biology

UNIT 1 HOW CELLS WORK

- 2 Molecules of Life
- **3** Cell Structure
- 4 Energy and Metabolism
- **5** Photosynthesis
- 6 Releasing Chemical Energy

UNIT 2 GENETICS

- **7** DNA Structure and Function
- 8 Gene Expression and Control
- 9 How Cells Reproduce
- **10** Patterns of Inheritance
- **11** Biotechnology

UNIT 3 EVOLUTION AND DIVERSITY

- **12** Evidence of Evolution
- **13** Processes of Evolution
- **14** Prokaryotes, Protists, and Viruses
- **15** Plants and Fungi
- **16** Animal Evolution

UNIT 4 ECOLOGY

- **17** Population Ecology
- **18** Communities and Ecosystems
- **19** The Biosphere and Human Effects

Copyright 2021 Cengage Learning. All Rights Reserved. May not be copied, scanned, or duplicated, in whole or in part. WCN 02-200-203

CONTENTS

Invitation to Biology 1

- The Secret Life of Earth 3 1.1
- 1.2 Life Is More Than the Sum of Its Parts 4 Life's Organization 4

1.3 How Living Things Are Alike 6 **Organisms Require Nutrients**

and Energy 6 **Organisms Sense and Respond** to Change 7 DNA Is Hereditary Material 7

1.4 How Living Things Differ 8

The Prokaryotes 8 The Eukaryotes 8 Organizing Information about Species 10 Taxonomy 11 **Determining Relative Relatedness 11** The Biological Species Concept 12

1.5 The Science of Nature 12


Thinking about Thinking 12 Critical Thinking in Science 13 **Experiments** 13 The Scientific Method 14 **Examples of Biology Experiments 15**

1.6 Analyzing Experimental **Results 17**

Sampling Error 17 Statistical Significance 18 Bias 19 The Importance of Feedback 19

The Nature of Science 20 1.7

What Science Is 20 What Is Not Science 21 What Science Is Not 22 Why Science? 22



UNIT 1 HOW CELLS WORK

Molecules of Life 2

- 2.1 A Big Fat Problem 27
- 2.2 Atoms 28 Atomic Structure 28 Elements 28 Isotopes 28 Why Electrons Matter 29
- 2.3 Chemical Bonds 32 Ionic Bonds 32 Covalent Bonds 32 Bond Polarity 33
- 2.4 **Special Properties of Water 34** Hydrogen Bonds 34 Water as a Solvent 34 Water Stabilizes Temperature 35 Cohesion 35
- 2.5 Acids and Bases 36 Hydrogen Ions 36 Acids, Bases, and Buffers 37

2.6 The Chemistry of Biology 37 Organic Compounds 37 The Carbon Backbone 38 Modeling Organic Compounds 38 What Cells Do to Organic Compounds 38

Copyright 2021 Cengage Learning. All Rights Reserved. May not be copied, scanned, or duplicated, in whole or in part. WCN 02-200-203

2.7 Carbohydrates 39 Simple Sugars 39 Oligosaccharides 40 Polysaccharides 40

2.8 Lipids 41

Fatty Acids 41 Triglycerides 42 Phospholipids 43 Steroids 43 Waxes 44

2.9 Proteins 44 Protein Structure 44 The Structure–Function Relationship 46

2.10 Nucleic Acids 48

Nucleotides 48 RNA and DNA 48

3 Cell Structure

- 3.1 Food for Thought 53
- 3.2 What Is a Cell? 54 Components of All Cells 54 The Surface-to-Volume Ratio 55 Microscopy 55 Cell Theory 57
- 3.3 Cell Membrane Structure 57 The Lipid Bilayer 57 Fluid Mosaic Model 57 Proteins Add Function 58
- 3.4 Prokaryotic Cells 59 Structural Features 60 Biofilms 61
- 3.5 Eukaryotic Organelles 62 The Nucleus 62 Mitochondria 63 Chloroplasts 63 The Endomembrane System 63
- **3.6 Elements of Connection 66** Cytoskeletal Elements 66 Extracellular Matrix 68 Cell Junctions 68
- 3.7 The Nature of Life 70



MITSALUN/Shutterstock.com

4 Energy and Metabolism

- 4.1 A Toast to Alcohol Dehydrogenase 75
- **4.2 Life Runs on Energy 76** Thermodynamics 76 Chemical Bonds Hold Energy 76 Work 76 Energy Transfers Are Inefficient 77
- **4.3 Energy in the Molecules of Life 77** Chemical Reactions 77 Bond Energy 78 Storing and Retrieving Energy in Organic Molecules 79

4.4 Enzymes and Metabolic Pathways 79 The Need for Speed 79 The Active Site 80 Environmental Effects on Enzyme Activity 80 Molecular Effects on Enzyme Activity 81

Metabolic Pathways 82

- 4.5 Diffusion across Membranes 84 Diffusion of Solutes 84 Tonicity and Osmosis 85 Turgor Pressure 86
- 4.6 Membrane Transport Mechanisms 87 Transport Proteins 87 Passive Transport 87 Active Transport 87 Vesicle-Based Transport 88

Copyright 2021 Cengage Learning. All Rights Reserved. May not be copied, scanned, or duplicated, in whole or in part. WCN 02-200-203

5 Photosynthesis

- 5.1 A Burning Concern 93
- 5.2 Overview of Photosynthesis 95 Storing Energy in Sugars 95 Stages of Reactions 95 Sites of Photosynthesis 95 Stomata 96
- 5.3 Light Energy 97 Visible Light 97 Photosynthetic Pigments 97 Fall Colors 98
- 5.4 Light-Dependent Reactions 99 Photosystems 99 The Noncyclic Pathway 99 Photosynthesis in the Dark 101
- 5.5 Light-Independent Reactions 102 The Calvin–Benson Cycle 102 Efficiency of Sugar Production 102

6 Releasing Chemical Energy

- 6.1 Risky Business 107
- 6.2 Carbohydrate Breakdown Pathways 108 Overview of the Pathways 108 Glycolysis: Sugar Breakdown Begins 109
- 6.3 Aerobic Respiration 109 Aerobic Respiration Continues 111 Electron Transfer Phosphorylation 111 Overall ATP Yield of Aerobic Respiration 113
- 6.4 Fermentation 113 Alcoholic Fermentation 114 Lactate Fermentation 114
- 6.5 Food as a Source of Energy 116 Oxidizing Molecules in Food 116 The Ketogenic Diet 118



UNIT 2 GENETICS

7 DNA Structure and Function

- 7.1 A Hero Dog's Golden Clones 123
- 7.2 The Function of DNA 124 Killer Bacteria and the Stupid Molecule 124 Properties of a Hereditary Material 124 DNA: The Molecule of Heredity 126
- 7.3 The Structure of DNA 128 Building Blocks of DNA 128 Discovery of DNA Structure 128 Anatomy of a DNA Molecule 129
- 7.4 Eukaryotic Chromosomes 130 DNA Packaging 130 The Chromosome Number 132 Autosomes and Sex Chromosomes 132
- **7.5 DNA Replication 133** The Process of DNA Synthesis 133 PCR: DNA Replication in a Tube 134
- 7.6 Mutations 134 Mutations: DNA Sequence Changes 134 Replication Errors 135 UV Light 135 Ionizing Radiation 136 Chemicals 136 Not All Mutations Are Dangerous 137

8 Gene Expression and Control

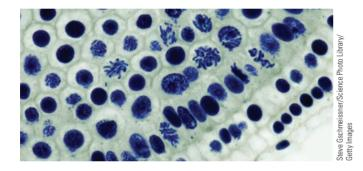
- 8.1 Ricin, RIP 141
- 8.2 DNA, RNA, and Gene Expression 142 Genes 142 Comparing DNA and RNA 143 Information Flow 143

8.3 Transcription: DNA to RNA 144

Comparing Transcription and DNA Replication 144 Coding and Noncoding Strands 144 RNA Synthesis 145 A New RNA Is Modified 145

Copyright 2021 Cengage Learning. All Rights Reserved. May not be copied, scanned, or duplicated, in whole or in part. WCN 02-200-203

- 8.4 RNAs in Translation 146 The Message in a Messenger RNA 146 The Translators: rRNA and tRNA 147
- 8.5 Translation: RNA to Protein 148 Translation in Eukaryotic Cells 148 How RIPs Interfere with Translation 150
- 8.6 Products of Mutated Genes 151 Harmful Mutations Are Rare 151 Base-Pair Substitutions 151 Deletions and Insertions 152 Mutations in Regulatory Sites 152
- 8.7 Control of Gene Expression 153
 Molecular Switches 153
 Why Cells Control Gene Expression 153
 Master Regulators in Embryonic Development 153
 DNA Methylations 154



9 How Cells Reproduce

- 9.1 Henrietta's Immortal Cells 159
- 9.2 Multiplication by Division 160
 The Cell Cycle 160
 How Mitosis Maintains the Chromosome Number 161
 Why Cells Divide by Mitosis 161
- **9.3 Mitosis and Cytoplasmic Division 163** Stages of Mitosis 163 Cytoplasmic Division 164

9.4 Cell Cycle Control 165 Checkpoints 165 Losing Control 165 Pathological Mitosis 166 The Role of Telomeres 167

9.5 Sex and Alleles 169 Introducing Alleles 169 On the Advantages of Sex 170 9.6 Meiosis in Sexual Reproduction 171 Stages of Meiosis 171 Crossing Over 174 From Gametes to Offspring 174

10 Patterns of Inheritance

10.1 Menacing Mucus 179

10.2 Tracking Traits 180

Early Thoughts about Heredity 180 Mendel's Pea Plants 180 Inheritance in Modern Terms 180

 10.3 Mendelian Inheritance Patterns 183
 Segregation of Genes into Gametes 183
 Independent Assortment of Genes into Gametes 184

10.4 Non-Mendelian Inheritance 185

Incomplete Dominance in Snapdragons 185 Codominance and Blood Type 186 Pleiotropy and Marfan Syndrome 186 Polygenic Inheritance 186

- 10.5 Complex Variation in Traits 188
 Nature and Nurture 188
 Examples of Environmental Effects
 on Phenotype 188
 Continuous Variation 189
- **10.6 Human Genetic Analysis 190** Studying Inheritance in Humans 190 Genetic Disorders and Abnormalities 190 Discovering a Breast Cancer Gene 191

10.7 Inheritance Patterns in Humans 192

The Autosomal Dominant Pattern 192 The Autosomal Recessive Pattern 193 The X-Linked Recessive Pattern 194

10.8 Changes in Chromosome Number 196

Polyploidy and Aneuploidy 196 Down Syndrome 196 Sex Chromosome Aneuploidy 196

10.9 Genetic Testing 198

Tests for Newborns 198 Tests for Prospective Parents 198 Prenatal Tests 198 Reproductive Interventions 199

Copyright 2021 Cengage Learning. All Rights Reserved. May not be copied, scanned, or duplicated, in whole or in part. WCN 02-200-203

11 Biotechnology

- 11.1 Personal Genetic Testing 203
- **11.2 Working with DNA 204** Restriction Enzymes 204 Recombinant DNA 204 DNA Cloning 204 PCR 206
- 11.3 Studying DNA 207

Sequencing 207 The Human Genome Project 208 Genomics 208 DNA Profiling 209

11.4 Genetic Engineering 211 GMOs 211

Modified Microorganisms 211 Designer Plants 211 Biotech Barnyards 212

11.5 Editing Genomes 214 Gene Therapy 214 CRISPR Gene Editing 214



UNIT 3 EVOLUTION AND DIVERSITY

12 Evidence of Evolution

- **12.1** Reflections of a Distant Past 219
- 12.2 Old Beliefs, New Discoveries 220 The Great Chain of Being 220 New Evidence 221 New Ideas 221

- **12.3 Natural Selection 223** Darwin and the HMS *Beagle* 223 Great Minds Think Alike 224
- 12.4 Fossil Evidence 225 Fossils 225 The Fossil Record 226 Finding a Missing Link 227 Radiometric Dating 227
- **12.5 Changes in the History of Earth 229** Continents Drift 229 Plate Tectonics 229 The Geologic Time Scale 231
- **12.6 Evidence in Form and Function 234** Homologous Structures 234 Analogous Structures 235
- **12.7 Molecular Evidence 236** Similarities in DNA and Proteins 236 Similarities in Development 237

13 Processes of Evolution

- **13.1** Farming Superbugs 241
- **13.2 Alleles in Populations 242** Variation in Shared Traits 242 An Evolutionary View of Mutations 243 Allele Frequency 244
- **13.3 Patterns of Natural Selection 245** Directional Selection 245 Stabilizing Selection in the Sociable Weaver 247 Disruptive Selection in the Black-Bellied Seedcracker 248
- **13.4 Natural Selection and Diversity 248** Survival of the Sexiest 248 Maintaining Multiple Alleles 249
- **13.5 Nonselective Evolution 250** Genetic Drift 250 Population Bottlenecks 251 The Founder Effect 251 Inbreeding 252 Gene Flow 252
- **13.6 Speciation 253** Reproductive Isolation 253 Allopatric Speciation 255 Sympatric Speciation 256

Copyright 2021 Cengage Learning. All Rights Reserved. May not be copied, scanned, or duplicated, in whole or in part. WCN 02-200-203

- **13.7 Macroevolution 257** Macroevolutionary Patterns 257 Evolutionary Theory 260
- **13.8 Phylogeny 260** Reconstructing Evolutionary History 260 Applications 261

14 Prokaryotes, Protists, and Viruses

14.1 The Human Microbiota 267

14.2 Origin of Cellular Life 268

Conditions on the Early Earth 268 The Building Blocks of Life 269 Origin of Metabolism 269 Origin of Genetic Material 270 Origin of Cell Membranes 270 Defining Plausible Pathways 270

14.3 Early Life 271

The Last Common Ancestor of All Life 271 An Early Divergence 271 Fossil Evidence of Prokaryotic Cells 271 The Great Oxygenation Event 272

14.4 Modern Bacteria and Archaea 273

Structural Traits 273 Reproduction 274 Gene Exchanges 274 Ecology and Diversity of Bacteria 275 Bacteria and Human Health 275 Antibiotics 276 The Archaea 276

14.5 Origin of Eukaryotes 277

Fossil Eukaryotes 277 A Mixed Heritage 277 The Endosymbiont Hypothesis 278

14.6 Protists 279

Cell Structure 279 Free-Living Aquatic Cells 279 Algae 281 Protists in the Human Body 282 Slime Molds 284 Protist Relatives of Animals 284

14.7 Viruses 286

Viral Structure 286 Viral Replication 286 Viruses and Human Health 288 Viral Mutation and Recombination 289

15 Plants and Fungi

- 15.1 Fungal Threats to Crops 293
 15.2 Plant Traits and Evolution 294

 Life Cycles 294
 Structural Adaptations 295
 Reproduction and Dispersal 295
- **15.3 Nonvascular Plants 296** Moss Life Cycle 296 Diversity and Ecology 297
- **15.4 Seedless Vascular Plants 298** Ferns 298 Horsetails and Lycophytes 299 Coal Forests 300
- **15.5 Rise of the Seed Plants 301** Seed Formation 301 Seed Dispersal 301 Wood Production 301
- **15.6 Gymnosperms 302** Conifers 302 Cycads and Ginkgos 303
- **15.7 Angiosperms—Flowering Plants 303** Floral Structure and Function 303 Flowering Plant Life Cycle 304 Angiosperm Success 305 Monocots and Eudicots 305 Ecological and Economic Importance 306
- **15.8 Fungal Traits and Diversity 307** Structure of a Fungus 307 Lineages and Life Cycles 308
- **15.9 Ecological Roles of Fungi 310** Decomposers 310 Fungal Infections of Plants 310 Fungal Infections of Animals 311 Fungal Infections in Humans 311 Fungal Partnerships 311 Human Uses of Fungi 312

Copyright 2021 Cengage Learning. All Rights Reserved. May not be copied, scanned, or duplicated, in whole or in part. WCN 02-200-203

16 Animal Evolution

- 16.1 Medicines from the Sea 317
- **16.2** Traits and Evolutionary Trends 318

Animal Origins 318 Evolutionary Tree of Animals 318 Early Animals 320 Cambrian Adaptive Radiation 320

16.3 Sponges and Cnidarians 321 Sponges 321

Cnidarians 322

16.4 Flatworms, Annelids, and Mollusks 323

Flatworms 323 Annelids 324 Mollusks 324

16.5 Roundworms and Arthropods 326

Roundworms 326 Arthropods Traits 327 Arthropod Lineages 328

16.6 Echinoderms and Chordates 332

Echinoderms 332 Chordates 333 Invertebrate Chordates 333 Vertebrate Traits and Trends 334

16.7 Fishes and Amphibians 335

Jawless Fishes 335 Jawed Fishes 335 Amphibians 336 Declining Amphibian Populations 337

16.8 Escape from Water— Amniotes 338

Reptiles 339 Mammals 340

16.9 Primate and Human Evolution 341

Primate Origins and Diversification 343 Early Hominins 343 Early Humans 344 *Homo sapiens* 344 Neanderthals and Denisovans 345



UNIT 4 ECOLOGY

17 Population Ecology

- 17.1 Managing Canada Geese 351
- **17.2 Characteristics of Populations 352** Population Size and Density 352 Population Distribution 352 Age Structure 354 Collecting Population Data 354
- 17.3 Models of Population Growth 355

 Exponential Growth 356
 Density-Dependent Limiting Factors 356
 Carrying Capacity 356
 Logistic Growth 357
 Density-Independent Factors 357
 Combined Effects of Limiting Factors 357
 Human Effects on Carrying Capacity 358

17.4 Life History Patterns 359

Biotic Potential 359 Describing Life Histories 359 Adaptive Value of Life History Traits 360 Opportunistic Life History 360 Equilibrial Life History 361 Predation and Life History Evolution 361 Effects of Humans as Predators 362

17.5 Human Populations 362

Population Size and Growth Rate 362 Fertility Rates and Future Growth 364 Effects of Industrial and Economic Development 365

Copyright 2021 Cengage Learning. All Rights Reserved. May not be copied, scanned, or duplicated, in whole or in part. WCN 02-200-203

18 Communities and Ecosystems

- 18.1 Invasion of the Red Imported Fire Ants 369
- 18.2 Community Structure 370 Nonbiological Factors 370 **Biological Factors 371**

18.3 Direct Species Interactions 371

Interspecific Competition 371 Predation 372 Herbivory 374 Parasitism 374 **Biological Pest Control 375** Commensalism 375 Mutualism 376

18.4 How Communities Change 377

Ecological Succession 377 The Role of Disturbance 378 Species Losses or Additions 378

18.5 The Nature of Ecosystems 379

Food Chains and Webs 380 Energy Capture and Transfers 380 **Biological Accumulation and Magnification 382**

18.6 The Water, Nitrogen, and Phosphorus Cycles 383

The Water Cycle 383 The Phosphorus Cycle 384 The Nitrogen Cycle 385 Nutrient Pollution and Algal Blooms 386

18.7 The Carbon Cycle and Climate Change 387

The Carbon Cycle 387 Increasing Atmospheric Carbon Dioxide 388 Ocean Acidification 389 The Greenhouse Effect 389 Global Climate Change 390

19 The Biosphere and Human Effects

- 19.1 Decline of the Monarchs 395
- **19.2** Climate and the Distribution of Biomes 396 Solar Energy and Latitude 396 Air Circulation and Rainfall 396 Ocean Currents 397

Distribution of Biomes 398

19.3 Forest Biomes 399

Tropical Forests 399 Temperate Deciduous Forests 400 Coniferous Forests 400 Deforestation 400

19.4 Grasslands, Chaparral, Deserts, and Tundra 402

Fire-Adapted Biomes 402 Desert 403 Desertification 403 Tundra 404

19.5 Aquatic Ecosystems 405

Streams and Rivers 405 Lakes 405 Nearshore Marine Ecosystems 405 Coral Reefs 406 The Open Ocean and Seafloor 406

19.6 Global Effects of Pollution 407

Talking Trash 407 Acid Rain 408 Destruction of the Ozone Laver 409 Global Climate Change 409

19.7 Conservation Biology 411

The Extinction Crisis 411 The Value of Biodiversity 413 Setting Priorities 413 Protection and Restoration 414 Reducing Human Impacts 414

Appendix I	Answers to Self-Quizzes 418
Appendix II	Periodic Table of the Elements 420
Appendix III	A Plain English Map of the Human Chromosomes 421
Glossary 422	

Index 430



Copyright 2021 Cengage Learning. All Rights Reserved. May not be copied, scanned, or duplicated, in whole or in part. WCN 02-200-203

PREFACE

The easy, instant availability of information on a global scale is both facilitating and complicating science education. Biology in particular is a huge field, with a wealth of new discoveries being made daily, and biology-related issues such as climate change, gene editing, and the global spread of diseases making headlines all the time. In an age when anyone can post anything, distinguishing fact from opinion is more challenging—and more important—than ever.

Biology: Today and Tomorrow Without Physiology presents accurate, up-to-date content in accessible language, with stunning images and beautiful art that bring the narrative to life. This book fosters scientific literacy skills by prioritizing active learning about the process of science, and it engages students with a host of real-world applications that illuminate the relevance of biology in everyday life.

FEATURES OF THIS EDITION

As always, the text has been updated with new discoveries and current research. This edition has been aligned with "Vision and Change" recommendations: Core concepts emphasized and explored in every chapter facilitate learning from every perspective (molecular, cellular, ecological, organismal, and so on), and several new and enhanced features encourage active learning.

Setting the Stage Each chapter opens with an eye-catching photo and a brief **CONCEPTS CONNECTIONS** feature that links the chapter's content with concepts in previous and future chapters. The opening **APPLICATION** section explores an interesting current event or social issue related to the chapter's topic. For example, a discussion of binge drinking on college campuses introduces the concept of metabolism in Chapter 4. This Application section links the function of enzymes in the body's main alcoholbreakdown pathway to hangovers and cirrhosis. Open-ended **DISCUSSION QUESTIONS** at the end of each Application section are intended to facilitate classroom discussions and critical thinking about the Application's topic.

Emphasis on Relevance An expanded focus on applications that distinguishes this book allows students to understand the relevance of a topic while learning about it. At every opportunity, opening Application topics are revisited in section content, and in end-of-chapter assessments. For example, Section 4.4 (Enzymes and Metabolic Pathways) includes a paragraph about the role of the coenzyme NADH in the mechanism by which heavy drinking causes fatty liver; in Section 4.5 (Diffusion across Membranes), a discussion about osmotic pressure includes the mechanism by which body tissues swell with fluid

in cirrhosis; and an end-of-chapter Critical Thinking question asks students to connect the alcohol flushing reaction with genetically based differences in the alcohol-breakdown pathway. (Discussions related to health and the environment are marked in the index with red and blue squares, respectively.)

Section-Based Learning Objectives LEARNING OBJECTIVES associated with each section are phrased as activities that students should be able to carry out after reading the text.

Chunked Content To decrease student cognitive load and facilitate chapter review, concepts have been titled in the core narrative of each section.

Take-Home Message At the end of each section, a **TAKE-HOME MESSAGE** box that provides a brief summary of section concepts is useful for study review.

Highly Visual Learning Beautiful art with extended callouts enhances visual learning of complex mechanisms in the new chapter-based **CLOSER LOOK** feature. The feature includes one or more **FIGURE IT OUT** questions designed to engage students in an active learning process; an upside-down answer allows a quick check of understanding.

On-Page Glossary An **ON-PAGE GLOSSARY** includes boldface key terms introduced in each two-page spread. This spread-based glossary can be used as a quick study aid. All glossary terms also appear in boldface in the Chapter Summary.

SELF-ASSESSMENT TOOLS

Many figure captions include a **FIGURE IT OUT** question. At the end of each chapter, **SELF-QUIZ** and **CRITICAL THINKING QUESTIONS** provide additional self-assessment material. Another active-learning feature, the in-text **DIGGING INTO DATA** activity, sharpens analytical skills by asking students to interpret data presented in graphic or tabular form. The data presented are relevant to the chapter and are from published scientific studies.

HIGHLIGHTS OF REVISION UPDATES

- 1 Invitation to Biology Much-expanded material in a new section, "The Nature of Science," includes detailed coverage of pseudoscience and how it differs from science. New Critical Thinking questions about cherry-picking climate change data and MMR vaccine pseudoscience.
- 2 Molecules of Life Application section updated with new FDA ban of PHOs. New content includes current research on pathogenesis of amyloid diseases. New figures: bond polarity;

Copyright 2021 Cengage Learning. All Rights Reserved. May not be copied, scanned, or duplicated, in whole or in part. WCN 02-200-203

patterns of protein secondary structure; prion structure changes. New Critical Thinking question about how using palm oil as a substitute for PHOs is exacerbating deforestation. Closer Look feature: How protein structure arises.

- **3 Cell Structure** New content includes theory of living systems; discussion of nuclear pores, tau tangles, and Alzheimer's disease. New tables: eukaryotic organelles; collective properties of living systems. New photographs: micrographs of gut microbiota, nuclear membrane, and basement membrane. New Critical Thinking question about why some meat contaminated with toxic strains of bacteria is not safe to eat even after cooking. Closer Look features (2): Some interactions among components of the endomembrane system; cell junctions in animal tissues.
- **4 Energy and Metabolism** New content: how heavy drinking causes fatty liver; fluid balance in the body. New figures: feed conversion ratio; comparing activation energy in energy-releasing and energy-requiring reactions; enzymes lower activation energy; firefly luciferase. New Critical Thinking question about the alcohol flushing reaction and alcohol metabolism. Closer Look feature: Examples of membrane-crossing mechanisms.
- 5 Photosynthesis For this edition, expanded material on photosynthesis and respiration has been separated into two chapters. New overview section includes discussion of autotrophs, heterotrophs, and stomata function. Other new content: special pairs; bacteria that carry out infrared photosynthesis; increased efficiency of the Calvin-Benson cycle in engineered plants. New Digging Into Data activity about CO₂ emissions from fossil fuels. New figures include atmospheric CO₂ level over the last 800,000 years; correlation between atmospheric CO₂ content and temperature since 1880; how photosynthesis sustains life; correlation between light wavelength and energy; red algae (photosynthetic pigment adaptation). New research correlating wildfire severity with rising global temperatures is included with a stunning photo of the 2018 Mendocino complex wildfire. Closer Look feature: Light-dependent reactions of photosynthesis, noncyclic pathway.
- 6 Respiration New content includes Application about mitochondrial diseases, cellular respiration, and oxidative stress; introductory section comparing aerobic respiration with fermentation; glycolysis reactions; ketogenic diet mechanism. New figures: glycolysis reactions, alcoholic fermentation reactions; lactate fermentation reactions. New Digging Into Data activity about the reprogramming of brown fat mitochondria by dietary fat overload. Closer Look features (2): Aerobic respiration continues in mitochondria; food to energy.
- **7 DNA Structure and Function** New content includes introduction to PCR; expanded material on mutations includes dose-dependent DNA damage by ionizing radiation, and cancer-causing chemicals in foods and industrial/household products. New figures: components of a nucleotide; micrographs of DNA

packing; mutated flowers from Chernobyl. Closer Look feature: DNA packing in eukaryotic chromosomes.

- 8 From DNA to Protein New content includes concepts of coding and noncoding strands; a beneficial hemoglobin mutation (HbC); and expanded material on epigenetics. New art: how transcription copies a gene into RNA form; comparison of uracil/thymine and ribose/deoxyribose; how transcription produces an RNA copy of a gene; RNA polymerase binding to promoter; alternative splicing; surface renders of ribosome subunits; effect of a mutation in a regulatory site; points of control over gene expression; replication of methylated DNA. New table compares features of DNA and RNA. Closer Look feature: Translation.
- 9 How Cells Reproduce New content includes current research and paradigms on cytoplasmic division and senescence; concept of polygenic inheritance; Mary Claire-King's discovery of *BRCA1*. New figures: micrograph showing mitosis in a human embryo; micrograph of mitotic spindle; fluorescence micrographs of checkpoint proteins; different modes of reproduction; meiosis halves the chromosome number, and fertilization restores it. New table comparing asexual and sexual reproduction. New Critical Thinking question about HPV and cancer. Closer Look features (2): Mitosis; meiosis.
- **10 Patterns of Inheritance** New content includes current paradigms for CF, Huntington's, progeria, Tay–Sachs, and DMD; and concept of developmental flexibility in plant phenotype. New photos: cells lining trachea; seasonal changes in plants; albino iris; IVF. Closer Look feature: Breeding experiments with the garden pea.
- **11 Biotechnology** New content includes forensic genealogy case; AquAdvantage Salmon; mechanism, applications, and social implications of CRISPR gene editing. New figures: Exponential amplification of DNA by PCR; photo of Golden Rice; example of CRISPR gene editing. New table lists human genome statistics. Closer Look feature: An example of cloning.
- **12 Evidence of Evolution** Cetacean evolutionary sequence updated to reflect currently accepted narrative. New art: photo of *Dorudon atrox* fossil; stem reptile; plate tectonics; paleogeography Mercatur projections. Closer Look feature: Geologic time scale correlated with sedimentary rock in the Grand Canyon.
- **13 Processes of Evolution** New content includes updated material on antibiotic resistance and overuse of antibiotics in livestock; forensic phylogenetics case; phylogeny of ST131 superbug. New figures: photos of variation in earlobe attachment; genetic drift, bottleneck, and the founder effect; evolution of ST131. Art updates to reflect current research: *HbS* allele frequency vs. incidence of malaria; sympatric speciation in wheat. New Critical Thinking question about the EPA's 2019 approval of medically important antibiotics in the treatment of citrus greening disease. Closer Look feature: How reproductive isolation prevents interbreeding.
- **14 Prokaryotes, Protists, and Viruses** Updated information about the role of the human microbiome in health and disease and the

Copyright 2021 Cengage Learning. All Rights Reserved. May not be copied, scanned, or duplicated, in whole or in part. WCN 02-200-203

Copyright 2021 Cengage Learning. All Rights Reserved. May not be copied, scanned, or duplicated, in whole or in part. Due to electronic rights, some third party content may be suppressed from the eBook and/or eChapter(s). Editorial review has deemed that any suppressed content does not materially affect the overall learning experience. Cengage Learning reserves the right to remove additional content at any time if subsequent rights restrictions require it.

proposed fossil evidence of early life. Increased emphasis on the ecological importance of bacteria. Updated figures illustrating binary fission and bacteriophage replication. New information about antibiotic mechanisms. Discussion of protists now organized around ecology, rather than phylogeny. New Critical Thinking questions about the human virome, and the effects of pesticides on pollinator microbiomes. Closer Look feature: Replication of HIV.

- **15 Plants and Fungi** Updated figures depicting plant and fungal life cycles. New table compares plant, fungal, and animal traits. New figure illustrating the hyphae in a mushroom. New photo of peat bog. Updated information about white-nose syndrome in bats. New Critical Thinking question about plant defenses against wheat stem rust. Closer Look features (2): Moss life cycle; fern life cycle.
- 16 Animal Evolution New content about and photo of the oldest known fossil animal. New graphic of sea star anatomy. Updated discussion of early *H. sapiens* migrations. New Critical Thinking question about medicinal compounds derived from spider venom. Closer Look feature: One model of human evolution.
- **17 Population Ecology** New content about human overharvesting of horseshoe crabs lowering the carrying capacity of the environment for migratory red knot sandpipers. Updated nation-based age structure diagrams. New Critical Thinking questions,

estimating size of a Canada goose population, predation on horseshoe crabs, effect of house sparrow introduction on bluebird populations, factors affecting human population growth. Closer Look feature: Logistic growth.

- **18 Communities and Ecosystems** Revised table better depicts the variety of interspecific interactions. New content includes biological pest control, biological accumulation and magnification of toxins, nutrient pollution and algal blooms, and ocean acidification. Updated coverage of the rise in atmospheric carbon dioxide and added information about the data that indicate this increase is a result of fossil fuel use. New Critical Thinking questions about studying the history of the atmosphere and pollutant accumulation in marine mammals. Closer Look feature: The nitrogen cycle.
- 19 The Biosphere and Human Effects New opening Application about the decline of monarch butterflies. Content reorganized: Deforestation discussed with forest biomes, desertification with desert biomes. New content includes current threats to Brazilian rainforest. Updated coverage of acid rain, ozone depletion, and biodiversity hot spots. New Digging Into Data activity about marine plastic pollution. New Critical Thinking questions about preserving monarch butterflies, effects of ozone depletion on phytoplankton, and how Brazilian deforestation alters local climate.

Copyright 2021 Cengage Learning. All Rights Reserved. May not be copied, scanned, or duplicated, in whole or in part. WCN 02-200-203

ACADEMIC ADVISORS

We owe a special debt to the following members of our advisory committee for helping us shape the book's content. We appreciate their guidance.

Andrew Baldwin, Mesa Community College Gregory A. Dahlem, Northern Kentucky University Terry Richardson, University of North Alabama

Previous Edition advisory members:

Charlotte Borgeson, University of Nevada, Reno Gregory Forbes, Grand Rapids Community College Hinrich Kaiser, Victor Valley Community College Lyn Koller, Embry-Riddle Aeronautical University

We also wish to thank the following reviewers:

Idris Abdi, Lane College

Susan L. Bower, Pasadena City College James R. Bray Jr., Blackburn College Randy Brewton, University of Tennessee Steven G. Brumbaugh, Green River Community College Jean DeSaix, University of North Carolina Brian Dingmann, University of Minnesota, Crookston Hartmut Doebel, The George Washington University Johnny El-Rady, University of South Florida Patrick James Enderle, Georgia State University Ruhul H. Kuddus, Utah Valley State College Dr. Kim Lackey, University of Alabama Catarina Mata, Borough of Manhattan Community College Timothy Metz, Campbell University Alexander E. Olvido, University of North Georgia Michael Plotkin, Mt. San Jacinto College Nathan S. Reyna, Oachita Baptist University Laura H. Ritt, Burlington County College Erik P. Scully, Towson University Jennifer J. Skillen, Sierra College

Previous Edition Reviewers:

Meghan Andrikanich, Lorain County Community College Lena Ballard, Rock Valley College Barbara D. Boss, Keiser University, Sarasota Mimi Bres, Prince George's Community College Evelyn K. Bruce, University of North Alabama Chantae M. Calhoun, Lawson State Community College Thomas F. Chubb, Villanova University Julie A. Clements, Keiser University, Melbourne Francisco Delgado, Pima Community College Elizabeth A. Desy, Southwest Minnesota State University Josh Dobkins, Keiser University, online Pamela K. Elf, University of Minnesota, Crookston Jean Engohang-Ndong, BYU Hawaii Ted W. Fleming, Bradley University Edison R. Fowlks, Hampton University Martin Jose Garcia Ramos, Los Angeles City College J. Phil Gibson, University of Oklahoma Judith A. Guinan, Radford University Carla Guthridge, Cameron University Laura A. Houston, Northeast Lakeview-Alamo College Robert H. Inan, Inver Hills Community College Dianne Jennings, Virginia Commonwealth University Ross S. Johnson, Chicago State University Susannah B. Johnson Fulton, Shasta College Paul Kaseloo, Virginia State University Ronald R. Keiper, Valencia Community College West Dawn G. Keller, Hawkeye Community College Vic Landrum, Washburn University Lisa Maranto, Prince George's Community College Kevin C. McGarry, Keiser University, Melbourne Ann J. Murkowski, North Seattle Community College Joshua M. Parke, Community College of Southern Nevada Elena Pravosudova, Sierra College Carol Rhodes, Cañada College Todd A. Rimkus, Marymount University Lynette Rushton, South Puget Sound Community College Marilyn Shopper, Johnson County Community College Jim Stegge, Rochester Community and Technical College Lisa M. Strain, Northeast Lakeview College Jo Ann Wilson, Florida Gulf Coast University

Copyright 2021 Cengage Learning. All Rights Reserved. May not be copied, scanned, or duplicated, in whole or in part. WCN 02-200-203

STUDENT AND INSTRUCTOR RESOURCES

CENGAGE LEARNING TESTING POWERED BY COGNERO

This flexible, online system allows you to:

- author, edit, and manage test bank content from multiple Cengage Learning solutions
- create multiple test versions in an instant
- deliver tests from your LMS, your classroom, or wherever you want

INSTRUCTOR COMPANION SITE

Everything you need for your course in one place! This collection of book-specific lecture and class tools is available online via www.cengage.com/login. Access and download PowerPoint presentations, images, instructor's manual, and more.

MINDTAP

A personalized, fully online digital learning platform of authoritative content, assignments, and services that engages students with interactivity while also offering instructors their choice in the configuration of coursework and enhancement of the curriculum. MindTap is well beyond an eBook, a homework solution or digital supplement, a resource center website, a course delivery platform, or a Learning Management System. It is the first in a new category—the Personal Learning Experience.

New for this edition of MindTap:

Why Does This Matter to Me? Immediately capture students' attention with the new WHY DOES THIS MATTER TO ME? activity. This activity connects the upcoming chapter to a realworld scenario to pique engagement and emphasize relevance. Ensure students have read before class and tee up a lively in-class discussion.

Chapter-level eBook

Learn It Supplement textbook learning with multimedia instruction. **LEARN ITS** feature chunked instruction that covers the most important concepts in each chapter. **LEARN ITS** serve to reinforce instruction from the textbook. Assign **LEARN ITS** to ensure that your students have read and understand the key concepts before class.

Chapter Homework Assign chapter homework that encourages students to apply what they have learned.

Chapter Quiz Assign chapter quizzes to assess student performance and inform class learning needs.

Chapter Case Study Build real-world data analysis and critical thinking skills with short chapter-level cases.



ACKNOWLEDGMENTS

Writing, revising, and illustrating a biology textbook is a major undertaking for two full-time authors, but our efforts constitute only a small part of what is required to produce and distribute this one. We are truly fortunate to be part of a huge team of very talented people who are as committed as we are to creating and disseminating an exceptional science education product.

Biology is not dogma; paradigm shifts are a common outcome of the fantastic amount of research in the field. Ideas about what material should be taught and how best to present that material to students changes from one year to the next. It is only with the ongoing input of our many academic reviewers and advisors (previous page) that we can continue to tailor this book to the needs of instructors and students while integrating new information and models. We continue to learn from and be inspired by these dedicated educators.

On the production side of our team, the indispensable Lori Hazzard orchestrated a continuous flow of files, photos, and illustrations while managing schedules, budgets, and whatever else happened to be on fire at the time. Lori, thank you for your patience and dedication. Thank you also to Ragav Seshadri, Kelli Besse, and Christine Myaskovsky for your help with photoresearch. Copyeditor Heather McElwain and proofreader Heather Mann, your valuable suggestions kept our text clear and concise.

Thanks to Cengage's Product Manager Katherine Caudill-Rios, Content Manager Brendan Killion, and In-House Subject Matter Expert Katherine Scheibel.

Lisa Starr and Christine Evers Cengage acknowledges and appreciates Lisa Starr's contribution of more than 300 pieces of art to this edition.


Copyright 2021 Cengage Learning. All Rights Reserved. May not be copied, scanned, or duplicated, in whole or in part. WCN 02-200-203



Invitation to Biology

- 1.1 The Secret Life of Earth 3
- **1.2** Life Is More Than the Sum of Its Parts 4
- **1.3** How Living Things Are Alike 6
- 1.4 How Living Things Differ 8
- **1.5** The Science of Nature **12**
- **1.6** Analyzing Experimental Results **17**
- 1.7 The Nature of Science 20

The cloud forest that covers about 2 million acres of New Guinea's Foja Mountains is extremely remote and difficult to access, even for native people of the region. Explorers are still discovering new species in it.



Tim Laman/National Geographic Image Collection.

Whether or not you have studied biology, you already have an intuitive understanding of life on Earth because you are part of it. Every one of your experiences with the natural world—from the warmth of the sun on your skin to the love of your pet—has contributed to that understanding. The organization of this book parallels nature's levels of organization, from atoms to the biosphere. Learning about the structure and function of atoms and molecules will prime you to understand how living cells work. Learning about processes that keep a single cell alive can help you understand how multicelled organisms survive. Knowing what it takes for organisms to survive can help you see why and how they interact with one another and their environment.

Copyright 2021 Cengage Learning. All Rights Reserved. May not be copied, scanned, or duplicated, in whole or in part. WCN 02-200-203

APPLICATION

1.1 The Secret Life of Earth

Could there possibly be any places left on Earth that humans have not yet explored? Actually there are, and many of these places remain unexplored because they are difficult or impossible for us to access. Consider a milehigh cloud forest in the Foja Mountains of western New Guinea. This forest is huge, covering around 2 million acres of the region, but extremely rugged terrain kept it completely isolated from humans. Recently, persistent explorers found an opening in the forest large enough for a helicopter to drop them off. Since then, about forty new **species**—unique types of organisms have been found in this forest, including a rhododendron plant with flowers the size of dinner plates, a rat the size of a cat, and a frog with an erectile nose (**Figure 1.1A**).

Today, researchers no longer need to leave their offices to find places that are untouched by humans. In 2012, conservation scientist Julian Bayliss was perusing Google Earth when he spied a curious pimple rising from a jungled plain in Mozambique, Africa. The pimple was Mount Lico, a 2,300-foot extinct volcano with a lush rain forest on top of it. Bayliss realized that Lico's smooth, vertical rock face would be extremely difficult to climb, so he suspected that the forest had remained hidden and isolated. Six years later, two professional rock climbers helped Bayliss and his team of experts make the arduous ascent up Mount Lico. Exhaustion quickly gave way to excitement when the mudcaked scientists reached the summit because, as Bayliss had suspected, the forest was pristine. Over the next ten days, the team members discovered a host of new species: snakes, frogs, fish, butterflies, crabs, flowering plants, and so on (**Figure 1.1B**).

New species are discovered all the time, even in unexpected places. In 2018, for example, a new type of tardigrade (a tiny animal) was found in the parking lot of an apartment complex. Each discovery is a reminder that we do not yet know all of the species that share our planet. We don't even know how many to look for.

How do we know what species a particular organism belongs to? What is a species, anyway, and why should discovering a new one matter to anyone other than biologists? You will find the answers to such questions in this book. They are part of the scientific study of life, **biology**, which is one of many ways we humans try to make sense of the world around us.

Trying to understand the immense scope of life on Earth gives us some perspective on where we fit into it. Ironically, the more we learn about the natural world, the more we realize we have yet to learn. Whether or not we are aware of it, humans are intimately connected with the world around us. Our activities are profoundly changing the entire fabric of life on Earth. These changes are, in turn, affecting us in ways we are only beginning to understand.

DISCUSSION QUESTIONS

- Hundreds of new species are discovered every year, but about 20 species become extinct every minute in rain forests alone—and those are only the ones we know about. Human activities are responsible for a massive acceleration in the rate of extinctions. Unless this trend is reversed, we will never know about most of the species that are alive on Earth today. Why does that matter?
- 2. How could the discovery of a new species of plant or animal impact humans beyond adding to our knowledge of the world?
- 3. Explain the statement "the more we learn about the natural world, the more we realize we have yet to learn."

biology The scientific study of life. **species** A unique type of organism.



A. Paul Oliver discovered this tiny tree frog perched on a sack of rice during the first survey of a cloud forest in the Foja Mountains of New Guinea. It was named the Pinocchio frog because the male's long nose inflates and points upward during times of excitement.



B. Ana Gledis da Conceição Miranda discovered an as-yet unidentified mouse during the first survey of the rain forest atop Mount Lico, in Mozambique.

Figure 1.1 Discovering new species in unexplored places.

(A) Tim Laman/National Geographic Image Collection; (B) Jeffrey Barbee/Allianceearth.org.

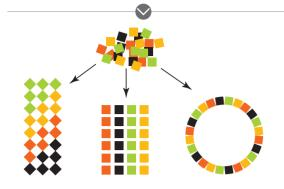
Copyright 2021 Cengage Learning. All Rights Reserved. May not be copied, scanned, or duplicated, in whole or in part. WCN 02-200-203

Copyright 2021 Cengage Learning. All Rights Reserved. May not be copied, scanned, or duplicated, in whole or in part. Due to electronic rights, some third party content may be suppressed from the eBook and/or eChapter(s)

Editorial review has deemed that any suppressed content does not materially affect the overall learning experience. Cengage Learning reserves the right to remove additional content at any time if subsequent rights restrictions require it.

Figure 1.2 The same materials, assembled in different ways, form objects with different properties.

The property of "roundness" emerges when these squares are assembled in a certain way.



1.2 Life Is More Than the Sum of Its Parts

LEARNING OBJECTIVES


- · Describe the successive levels of life's organization.
- Use examples to explain how complex properties can emerge from interactions among simpler components.

Biologists study life. What, exactly, is "life"? We may never actually come up with a satisfying definition, because living things are too diverse, and they consist of the same basic components as nonliving things. When we try to define life, we end up with a long list of properties that differentiate living from nonliving things. These properties often emerge from the arrangements or interactions of basic components (**Figure 1.2**).

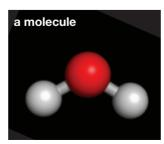
Consider a complex behavior called swarming that is characteristic of honeybees. When the bees swarm, they fly en masse to establish a hive in a new location. Each bee is autonomous, but the new hive's location is decided collectively based on an integration of signals from hive mates. A swarm's collective intelligence is a property that does not appear in the swarm's components (individual bees).

Life's Organization

Biologists view life in increasingly inclusive levels of organization. Interacting components of one level compose larger, more complex structures and systems of the next. The interactions give rise to new properties that emerge at each level. Later chapters detail these systems; here, we give a preview.



Atoms An atom is the smallest unit of matter. All matter consists of atoms and the fundamental particles that compose them. No atoms are unique to living things.



Molecules A **molecule** consists of atoms that are bonded together. Some molecules are unique to life, and these are more complex than the water molecule depicted here.

atom The smallest unit of matter.

biosphere All regions of Earth where organisms live. **cell** Smallest unit of life.

community All populations of all species in a defined area.

ecosystem A community interacting with its environment.

molecule Two or more atoms bonded together.

organ In multicelled organisms, a structure that consists of tissues engaged in a collective task.

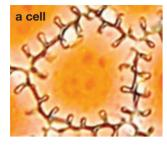
organ system In multicelled organisms, a set of interacting organs and tissues that carry out one or more body functions.

organism An individual that consists of one or more cells.

population A group of interbreeding individuals of the same species living in a defined area.

tissue In multicelled organisms, specialized cells organized in a pattern that allows them to perform a collective function.

Copyright 2021 Cengage Learning. All Rights Reserved. May not be copied, scanned, or duplicated, in whole or in part. WCN 02-200-203



Cells The property we call "life" emerges as molecules organize to form cells. The **cell** is the smallest unit of life. Some, like this plant cell, live and reproduce as part of a multicelled organism; others do so on their own.

a tissue Spect partia allow perfect derm of a t

Tissues A **tissue** consists of specific types of cells organized in a particular pattern. The arrangement allows the cells to collectively perform a special function. This is dermal tissue on the outer surface of a flower petal.




an organ system



Organs An **organ** is a structure composed of tissues that collectively carry out a particular task or set of tasks. Flowers are the reproductive organs of some plants.

Organ Systems An **organ system** is a set of interacting organs and tissues that fulfill one or more body functions. Leaves, stems, flowers, and fruits form the shoot system of this plant. A plant's body consists of two organ systems: shoots and roots.

Organisms An **organism** is an individual that consists of one or more cells. Humans consist of many cells, as do other organisms such as this California poppy plant.



Populations A **population** is a group of interbreeding individuals of the same species living in a given area. This population of California poppy plants is in the Antelope Valley California Poppy Reserve.

Top to bottom (left): Umberto Salvagnin; Umberto Salvagnin; California Poppy, © 2009, Christine M. Welter; Lady Bird Johnson Wildflower Center; SPL/Science Source; James Randklev/Exactostock-1672/SuperStock. Top to bottom (right): © Sergei Krupnov, www.flickr.com/photos/7969319@N03; © Mark Koberg Photography; Source: NASA.









Communities Populations interact in communities. A **community** consists of all populations of all species in a given area. This one includes all of the populations of plants, animals, microorganisms, and so on living in the Antelope Valley California Poppy Reserve.

Ecosystems An **ecosystem** is a community interacting


with its physical and chemical environment through the transfer of energy and materials. Sunlight and water sustain the community in the Antelope Valley.

The Biosphere The **biosphere** is the sum of all ecosystems, and it encompasses all regions of Earth's crust, waters, and atmosphere in which organisms live.

TAKE-HOME MESSAGE 1.2

- Biologists study life by thinking about it at successive levels of organization. Interactions among the components of each level give rise to complex properties that emerge at the next.
- All matter consists of atoms and the fundamental particles that compose them.
- Molecules consist of atoms that are bonded together. The property we call "life" emerges as molecules unique to life become organized into cells.
- An organism is an individual that consists of one or more cells. Many multicelled organisms have tissues that are organized as organs and organ systems.
- Interacting individuals compose populations, and interacting populations form communities.
- A community interacting with its environment constitutes an ecosystem. All ecosystems on Earth form the biosphere.

Copyright 2021 Cengage Learning. All Rights Reserved. May not be copied, scanned, or duplicated, in whole or in part. WCN 02-200-203



ENERGY IN SUNLIGHT

• Producers harvest energy from the environment. Some of that energy flows from producers to consumers.

PRODUCERS

plants and other self-feeding organisms

3 Nutrients that get incorporated into the cells of producers and consumers are eventually released back into the environment (by decomposition, for example). Producers then take up some of the released nutrients.

CONSUMERS

animals, most fungi, many protists, bacteria

• All energy that enters the world of life eventually flows out of it, mainly as heat released back to the environment.

Figure 1.3 The one-way flow of energy and the cycling of materials in the world of life.

Top, © Victoria Pinder, http://www.flickr.com/photos/vixstarplus

1.3 How Living Things Are Alike

LEARNING OBJECTIVES

- · Distinguish producers from consumers.
- Describe the movement of nutrients and energy through the world of life.
- · Explain why homeostasis is important for sustaining life.

All living things share a particular set of key features. You already know one of these features: Because the cell is the smallest unit of life, all organisms consist of at least one cell. For now, we introduce three more: All living things require ongoing inputs of energy and raw materials; all sense and respond to change; and all use DNA as the carrier of genetic information (**Table 1.1**).

TABLE 1.1 Some Key Features of Life

Cellular basis	All living things consist of one or more cells.
Requirement for energy and nutrients	Life is sustained by ongoing inputs of energy and nutrients.
Homeostasis	Living things sense and respond to change.
DNA is hereditary material	Genetic information in the form of DNA is passed to offspring.

Organisms Require Nutrients and Energy

Not all living things eat, but all require raw materials—nutrients—and energy on an ongoing basis. A **nutrient** is a substance that an organism needs for growth and survival but cannot make for itself.

Producers and Consumers Both nutrients and energy are essential to maintain life, so organisms spend a lot of time acquiring them. However, the source of energy and the type of nutrients required differ among organisms. These differences allow us to classify all living things into two broad categories: producers and consumers (Figure 1.3). A producer makes its own food using energy and simple raw materials it obtains from nonbiological sources 1. Typical plants are producers. By a process called photosynthesis, plants use the energy of sunlight to make sugars from carbon dioxide (a gas in air) and water. Consumers, by contrast, cannot make their own food. A consumer obtains energy and nutrients by feeding on other organisms 2. Animals are consumers. So are decomposers, which feed on the wastes or remains of other organisms. Nutrients released from decomposing consumers return to the environment, where they are taken up by producers. Said another way, nutrients cycle between producers and consumers 3.

The One-Way Flow of Energy Unlike nutrients, energy is not cycled. It flows through the world of life in one direction: from the environment ⁽³⁾, through organisms, and to the environment ⁽⁵⁾. This flow maintains the organization of every living cell and body, and it also influences how individuals interact with one another and their environment. The energy flow is one-way, because with each transfer, some energy escapes as heat, and cells cannot use heat as

Copyright 2021 Cengage Learning. All Rights Reserved. May not be copied, scanned, or duplicated, in whole or in part. Due to electronic rights, some third party content may be suppressed from the eBook and/or eChapter(s).

Copyright 2021 Cengage Learning. All Rights Reserved. May not be copied, scanned, or duplicated, in whole or in part. WCN 02-200-203

Editorial review has deemed that any suppressed content does not materially affect the overall learning experience. Cengage Learning reserves the right to remove additional content at any time if subsequent rights restrictions require it.

an energy source. Thus, energy that enters the world of life eventually leaves it (Chapter 4 returns to this topic).

Organisms Sense and Respond to Change

An organism cannot survive for very long unless it responds appropriately to specific stimuli inside and outside of itself. Consider how humans and some other animals perspire (sweat) when the body's internal temperature rises above a certain point (**Figure 1.4**). The moisture cools the skin, which in turn helps cool the body.

All of the internal fluids that bathe the cells in your body are collectively called your internal environment. Temperature and many other conditions in that environment must be kept within certain ranges, or your cells will die (and so will you). By sensing and adjusting to change, all organisms keep conditions in their internal environment within ranges that favor cell survival. **Homeostasis** is the name for this process, and it is one of the defining features of life.

DNA Is Hereditary Material

Inheritance and Reproduction With little variation, the same types of molecules perform the same basic functions in every organism. For example, information in an organism's **DNA** (a molecule called deoxyribonucleic acid) guides ongoing cellular activities that sustain the individual through its lifetime. These activities include **growth**: increases in cell number, size, and volume; **reproduction**: processes by which individuals produce offspring; and **development**: in multicelled species, the process by which the first cell of a new individual gives rise to an adult. **Inheritance**, the transmission of DNA to offspring, occurs during reproduction. All organisms inherit their DNA from one or two parents.

DNA Is the Basis of Life's Unity and Diversity Individuals of every natural population are alike in most aspects of body form and behavior because their DNA is very similar: Humans look and act like humans and not like poppy plants because they inherited human DNA, which differs from poppy plant DNA in the information it carries. Individuals of almost every natural population also vary—just a bit—from one another: One human has blue eyes, the next has brown eyes, and so on. Such variation arises from small differences in the details of DNA molecules, and herein lies the source of life's diversity. As you will see in later chapters, differences among individuals of a species are the raw material of evolutionary processes.

TAKE-HOME MESSAGE 1.3

- Energy and nutrients are required to maintain life. Energy flows from the environment, through organisms, and back to the environment. Nutrients cycle between producers and consumers.
- Organisms sense and respond to conditions inside and outside themselves. They make adjustments that keep conditions in their internal environment within ranges that favor cell survival, a process called homeostasis.
- All organisms use information in the DNA they inherited from parents to guide activities such as growth, reproduction, and (in multicelled organisms) development. DNA is the basis of similarities and differences among organisms.




Figure 1.4 Living things sense and respond to their environment.

Sweating is a physiological response to an internal body temperature that exceeds the normal set point. The response cools the skin, which in turn helps return the internal temperature to the set point.

iStock.com/gvillani.

consumer Organism that acquires energy and nutrients by feeding on the tissues, wastes, or remains of other organisms.

development In multicelled species, the process by which the first cell of a new individual gives rise to an adult.

DNA Deoxyribonucleic acid. Molecule that carries hereditary information. That information guides growth, reproduction, and other cellular activities.

growth Increases in the number, size, and volume of cells.

homeostasis Process in which organisms keep their internal conditions within tolerable ranges by sensing and responding appropriately to change.

inheritance Transmission of DNA to offspring.

nutrient A substance that an organism must acquire from the environment to support growth and survival.

photosynthesis Process by which producers use light energy to make sugars from carbon dioxide and water.

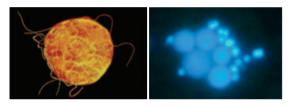
producer An organism that makes its own food using energy and nonbiological raw materials from the environment.

reproduction Processes by which individuals produce offspring.

Copyright 2021 Cengage Learning. All Rights Reserved. May not be copied, scanned, or duplicated, in whole or in part. WCN 02-200-203



A. Bacteria are the most numerous organisms on Earth. Clockwise from upper left, a bacterium with a row of iron crystals that serves as a tiny compass; a common bacterial resident of mouse stomachs; photosynthetic bacteria; bacteria found in dental plaque.



B. Archaea resemble bacteria, but are more closely related to eukaryotes. Left, an archaeon that grows in sulfur hot springs. Right, two types of archaea from a seafloor hydrothermal vent.

Figure 1.5 A few representative prokaryotes.

(A) top left, Dr. Richard Frankel; top right, Dr. Kari Lounatmaa/Science Photo Library/Getty Images; bottom left, Source: www.zahnarzt-stuttgart.com; bottom right, © Susan Barnes; (B) left, Dr. Terry Beveridge/Visuals Unlimited/Corbis; right, Source: © Dr. Harald Huber, Dr. Michael Hohn, Prof. Dr. K.O. Stetter, University of Regensburg, Germany.

animal A multicelled eukaryotic consumer that develops through a series of stages and moves about during part or all of its life.

archaea Singular, archaeon. Group of prokaryotes that are more closely related to eukaryotes than to bacteria.

bacteria Singular, bacterium. Largest and most well-known group of prokaryotes.

eukaryotes Organisms whose cells characteristically have a nucleus.

fungus Plural, fungi. A single-celled or multicelled eukaryotic consumer that breaks down material outside itself, then absorbs nutrients released from the breakdown.

plant A multicelled eukaryotic producer; most are photosynthetic and live on land.

prokaryotes Single-celled organisms with no nucleus.

protist Common term for a eukaryote that is not a fungus, plant, or animal.

1.4 How Living Things Differ

LEARNING OBJECTIVES

- Name the prokaryotic groups and how they differ from eukaryotes.
- Describe the four main groups of eukaryotes.
- Discuss how and why we name species.
- · Describe the way species are grouped in taxa.
- · Explain why DNA can be used to determine relative relatedness.

You will see in later chapters how differences in the details of DNA molecules are the basis of a tremendous range of differences among types of organisms. Various classification schemes help us organize what we understand about this variation, which we call Earth's biodiversity.

The Prokaryotes

Organisms can be grouped on the basis of whether they have a nucleus, which is a saclike structure that contains a cell's DNA. **Bacteria** (singular, bacterium) and **archaea** (singular, archaeon) are the organisms whose DNA *is not* contained within a nucleus (**Figure 1.5**). All bacteria and archaea are single-celled, which means each individual consists of one cell. Collectively, these organisms are the most diverse representatives of life. Different kinds of bacteria and archaea are producers or consumers in nearly all regions of Earth, some inhabiting such extreme environments as frozen desert rocks, boiling acid hot springs, and nuclear reactor waste. The first cells on Earth may have faced similarly hostile conditions.

Traditionally, organisms without a nucleus have been called **prokaryotes**, but the designation is now used only informally. This is because bacteria and archaea are less related to one another than we once thought, despite their similar appearance. Archaea turned out to be more closely related to **eukaryotes**, which are organisms whose DNA is contained within a nucleus. Some eukaryotes live as individual cells; others are multicelled.

The Eukaryotes

Protists, fungi, plants, and animals are the four groups of eukaryotes (Figure 1.6).


Protist is the common term for a eukaryote that is not a fungus, plant, or animal. Collectively, protists vary dramatically, from single-celled consumers to giant multicelled producers.

Fungi (singular, fungus) are eukaryotic consumers that secrete substances to break down food externally, then absorb nutrients released by this process. Many are decomposers. Most fungi, including those that form mushrooms, are multicellular. Fungi that live as single cells are called yeasts.

Plants are multicelled eukaryotes, and the vast majority of them are photosynthetic producers that live on land. Besides feeding themselves, plants also serve as food for most other land-based organisms.

Animals are multicelled eukaryotic consumers that ingest other organisms or components of them. Unlike fungi, animals break down food inside their body. They also develop through a series of stages that lead to the adult form. All animals actively move about during at least part of their lives.

Copyright 2021 Cengage Learning. All Rights Reserved. May not be copied, scanned, or duplicated, in whole or in part. WCN 02-200-203







extremely diverse eukaryotes that range from giant multicelled seaweeds to microscopic single cells.







Plants are multicelled eukaryotes. Almost all plants are photosynthetic producers with roots, stems, and leaves.





Fungi are eukaryotic consumers that secrete substances to break down food outside their body. Most are multicelled (left); some are single-celled (above).



Animals are multicelled eukaryotes that ingest other organisms or their parts, and they actively move about during part or all of their life cycle.

Figure 1.6 A few representative eukaryotes.

Protists: Top left, worldswildlifewonders/Shutterstock.com; Top center, Courtesy of Allen W. H. Be & David A. Caron; Emiliania huxleyi. Photograph by Vita Pariente. Scanning electron micrograph taken on a Jeol T330A instrument at the Texas A & M University Electron Microscopy Center; Top right, Lebendkulturen.de/Shutterstock.com; Carolina Biological Supply Company; Oliver Meckes/Science Source; Center left, Jag_cz/Shutterstock.com; Center, Martin Ruegner/Radius Images/Getty Images; Edward S. Ross; Center right, London Scientific Films/Exactostock-1598/Superstock; Bottom left, Shironina/Shutterstock.com; Bottom center, Martin Zimmerman, Science, 1961, 133:73–79, © AAAS; Bottom right, Pixtal/Superstock.

Copyright 2021 Cengage Learning. All Rights Reserved. May not be copied, scanned, or duplicated, in whole or in part. WCN 02-200-203